For the First Half of the Fiscal Year Ending September 30, 2018

Results of Operations

Evolable Asia Corp. TSE 1st Section: 6191 May 15, 2018



 DeNA Travel, the largest Japanese OTA in overseas air tickets and foreign travel, was made a subsidiary.

 Operating income: strong growth of 209% YoY, satisfactory progress over the full-year forecast

Successful results of AirTrip promotion campaign



DeNA Travel was made a subsidiary



- DeNA Travel, the largest Japanese OTA in overseas air tickets and foreign travel^(*1), was acquired
- Upon the above acquisition, the Company became the second-ranked general OTA in the industry^(*2)

- 3 Aim for a handling volume of 200 billion yen
- Holding of a dynamic package system for domestic travel and foreign travel

^{*2} According to a survey undertaken by the Company; in the Japanese general OTA industry



^{*1} According to a survey undertaken by the Company

Summary of the Terms and Conditions of the Acquisition

Ratio of equity acquired	100%
Method of acquisition	Share transfer
Consideration for acquisition	Cash
Transfer price	1,200 million yen
Date of basic agreement	May 14, 2018
Scheduled date of transfer	May 31, 2018 (scheduled)



Outline of the Company Acquired



Trade name

Foundation

Representative

Shareholders

Address

Capital

Number of employees

Business description

DeNA Travel Co., Ltd.

July 1979

Shuhei Omi

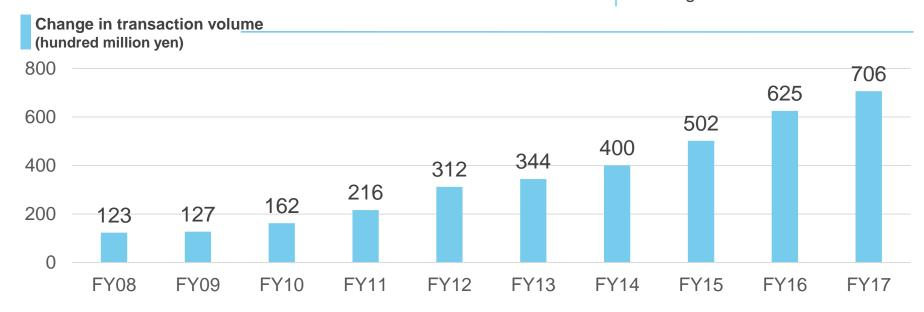
DeNA Co., Ltd.

Shinjuku-ku, Tokyo

100 million yen

260 persons (as of March 31, 2017)

Provision of travel products and services, among others



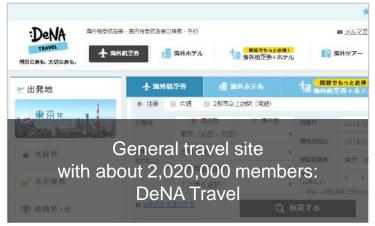


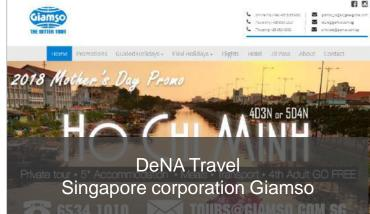
Business of DeNA Travel



DeNA Travel apps for smartphones















To become the second-ranked general OTA in the industry^(*1) with a handling volume of 140 billion yen in total

Aim for a handling volume of 200 billion yen

The largest OTA in domestic air tickets(*2)



Fiscal year ending September 30, 2018 Estimated handling volume: 70 billion



The largest OTA in overseas air tickets and foreign travel^(*2)



Fiscal year ending March 31, 2018 handling volume: 70 billion



^{*1} According to a survey undertaken by the Company

^{*2} According to a survey undertaken by the Company; in the Japanese general OTA industry



Contracts with all domestic-line carrier groups

The only OTA with a certified agent contract with Japan Airlines,* ALL NIPPON AIRWAYS, SKYMARK, Peach, Jetstar, Vanilla Air, SPRING AIRLINES, AirAsia, and Fuji Dream Airlines

































Contracts directly with 37 international-line full-service carriers

Jeju Air/ American Airlines/ Air Canada/ Air France/ Finnair/ EVA Air/ Air Busan/ Air China/ China Airlines/ Cathay Pacific Airways/ China Southern Airlines/ Delta Air Lines/ Etihad Airways/ Hawaiian Airlines/ Juneyao Airlines/ Hong Kong Airlines/ Korean Air Lines/ KLM Royal Dutch Airlines/ Lufthansa/ Jin Air/ Swissair/ Malaysia Airlines/ ANA (All Nippon Airways)/ Air Macau/ Air New Zealand/ Asiana Airlines/ Philippine Airlines/ Qatar Airways/ Air Seoul/ Scandinavian Airlines System/ Thai Airways International/ Turkish Airlines/ Scoot/ T'Way Airlines/ United Airlines/ Vietnam Airlines/ Easter Jet

API link with 15 international-line LCC carriers

Jetstar Group/ AirAsia Group/ SPRING AIRLINES/ Tigerair Taiwan/ Vanilla Air/ Scoot/ T'Way Airlines/ HK Express/ Peach



^{*} N's Enterprise Co., Ltd., a group company, has the certified agent contract.

1 Expansion of sales channels and merchandise

- Further increase and improvement of merchandise of the general OTA by mutually complementing the products of Evolable Asia with strengths in domestic air tickets and the products of DeNA Travel with strengths in overseas air tickets, foreign hotels and domestic/foreign tours
- Cross-selling aimed at the customers of both companies
 Members: 2,540,000 persons in total (520,000 members of AirTrip and 2,020,000 members of DeNA Travel);
 corporate customers for business trips: 2,661 companies in total (1,273 companies of Evolable Asia and 1,388 companies of DeNA Travel)
- Increase and improvement of brand strength through the expansion of the share













2 Cost reduction

- Reduction of the costs for purchases through volume discounts
- Reduction of the costs for development through greater efficiency in and sharing of development
- Mutual complement of human resources



1 Acquisition with the funds on hand

The consideration for the acquisition of the shares was covered by the funds held by Evolable Asia, without financing by loans or equity capital, and thus there was no impact of dilution.

2 Contribution of DeNA Travel being made a subsidiary to the business results of the Company

Estimated contribution to the operating results for the fiscal year ending March 31, 2019	(billion yen)
Transaction volume	73.5
Net sales	5.6
EBITDA	0.5

The estimates described on the left are made tentatively at the present time by the Company based on the information obtained from DeNA Travel and may be changed upon future close examination.

3 Impact on the operating results of the Company on a consolidated basis

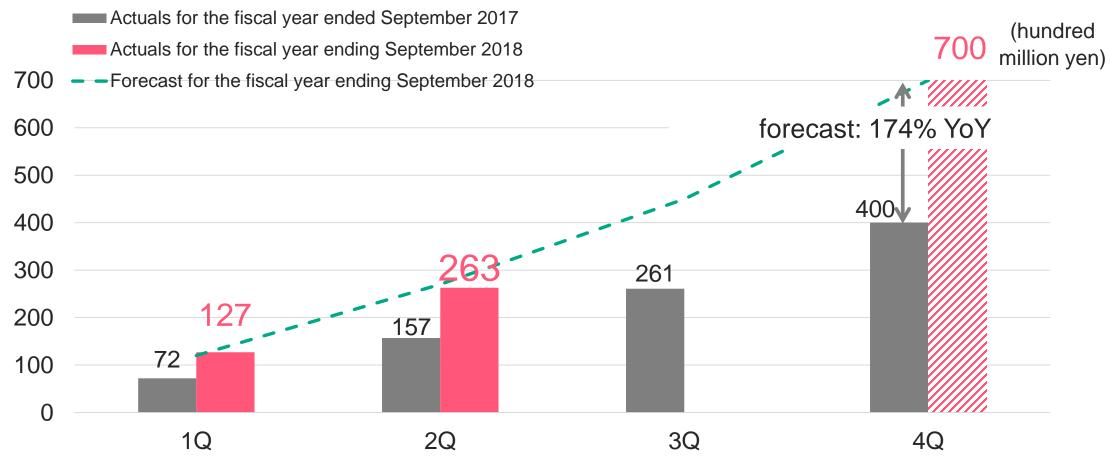
The impact of the acquisition on the consolidated operating results is currently being closely examined and will be disclosed as soon as it is ascertained.



Financial Summary



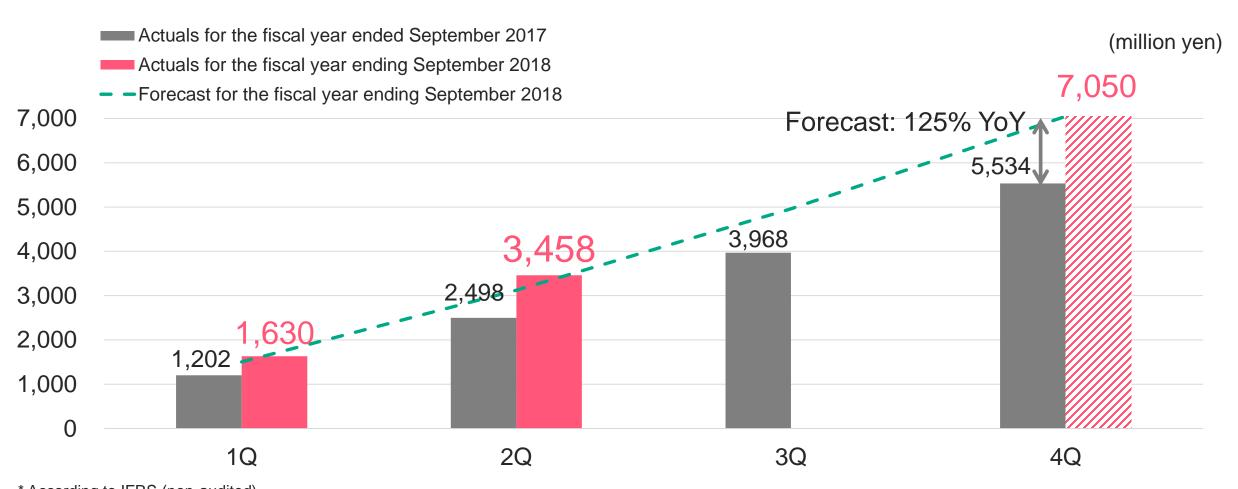
Handling volume: 166% year on year - sufficient pace to achieve the forecast



^{*} According to IFRS (non-audited)



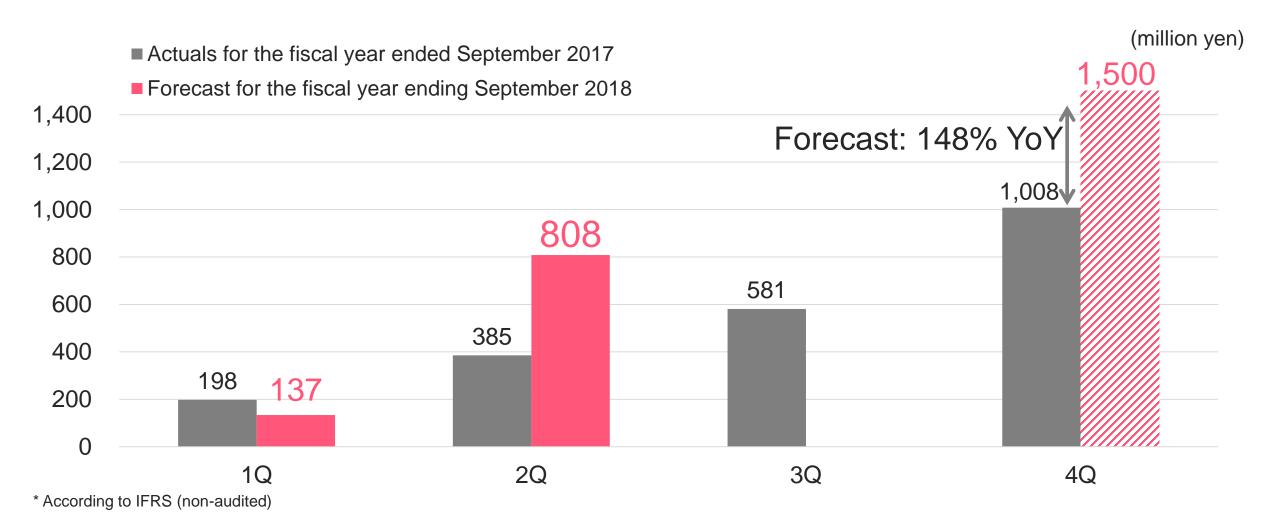
Net sales: 138% year on year - sufficient pace to achieve the Forecast







Operating income: 209% year on year - satisfactory progress over the full-year forecast





Both operating income and profit showed strong growth of over 200%

(million yen)

	17.2Q		18.2Q*		VoV Changa
	Amount	% to Sales	Amount	% to Sales	YoY Change
Handling Volume	15,794	_	26,363	_	166.9%
Net Sales	2,498	100.0%	3,458	100.0%	138.4%
Gross Profit	2,101	84.1%	2,238	64.7%	106.5%
Operating Income	385	15.4%	808	23.3%	209.8%
Profit	248	9.9%	599	17.3%	241.5%

^{*} According to IFRS (non-audited)



Overall profit grew while promoting investment in the online travel agency business

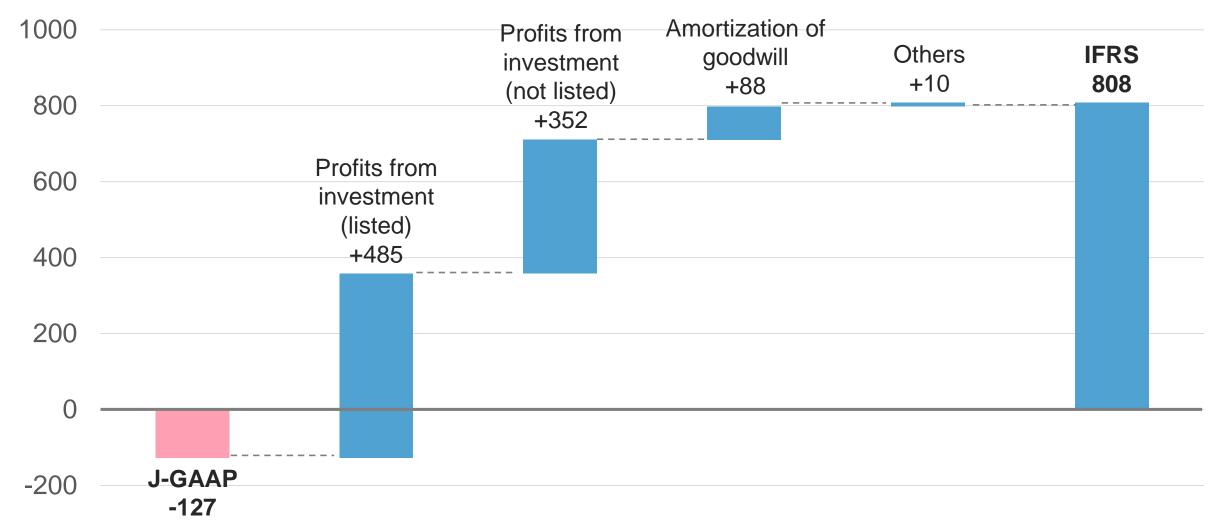
	17.2Q Japanese GAAP	18.2Q IFRS*	YoY Change
Online Travel Agency Business	587	15	-572
IT Offshore Development Business	59	91	+32
Investment Business	_	951	+951
Expenses of all the business of the Company	-261	-249	+12
Operating Income	385	808	+423

Profits gained by the investment business were appropriated to growth investment for AirTrip



Difference from GAAP

Operating Income (million yen)





Promotion of investment for growth; specifically M&A for investment and promotional campaigns for AirTrip

(million yen)

	End of FY2017	18.2Q	YoY Change
Current Assets	5,158	8,075	+2,917
Cash and Deposits	2,139	3,307	+1,168
Operational investment securities	1,100	2,007	+907
Non-current Assets	2,320	3,862	+1,542
Total Assets	7,547	11,937	+4,390
Liabilities	4,252	7,878	+3,626
Interest-bearing Debts	1,400	4,535	+3,135
Net Assets	3,294	4,059	+765
Shareholders' Equity	2,841	3,657	+816
Equity ratio	37.6%	30.6%	-7.0



The impact of the acquisition of DeNA Travel is currently being closely examined

[Information provided before] announced on November 14, 2017; forecasts of the operating results for FY2018

(million yen)

	End of FY2017 IFRS		End of FY2018 IFRS		VoV Changa
	Amount	% to Sales	Amount	% to Sales	YoY Change
Handling Volume	40,116	_	70,000	_	174.4%
Net Sales	5,633	100.0%	7,050	100.0%	125.1%
Operating Income	1,008	17.9%	1,500	21.2%	148.8%
Profit	652	11.5%	881	12.5%	



Topics





Addition of menus of Shinkansen (bullet trains) and menus of hotels

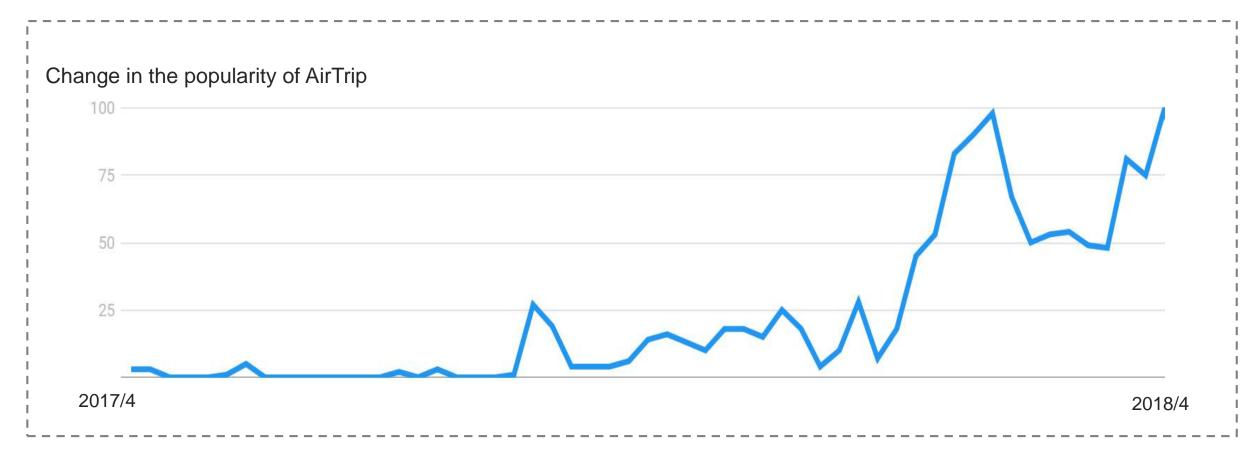








Increase the recognition of the brand AirTrip through television commercials and other media

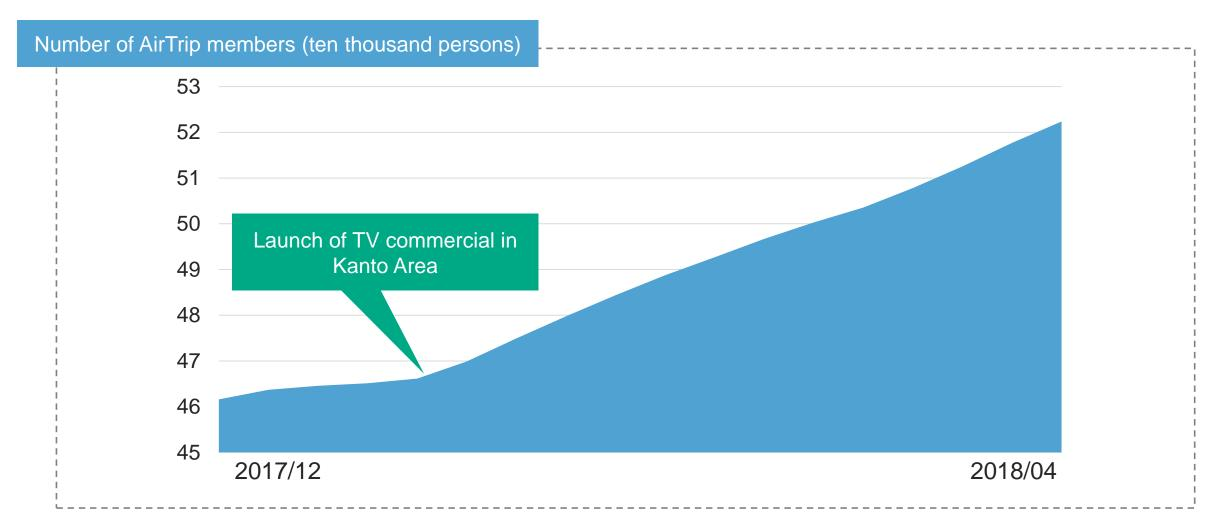


Source: Google Trends





As a result of promotional campaigns, the number of AirTrip members increased sharply





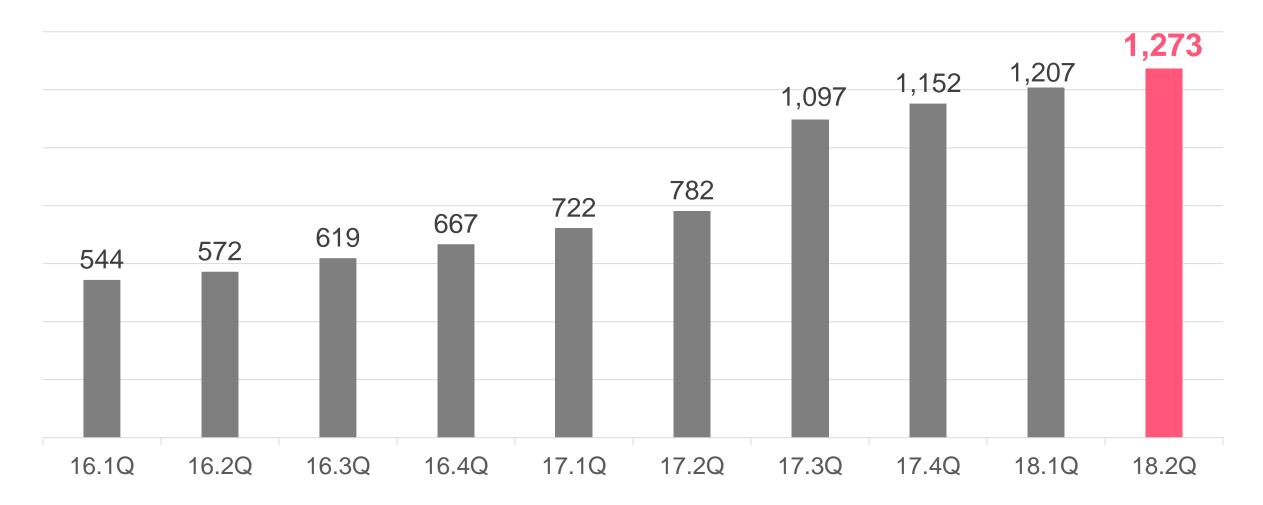
Start of system link between LCC AirAsia Japan and AirTrip







The number of BTM clients increased steadily





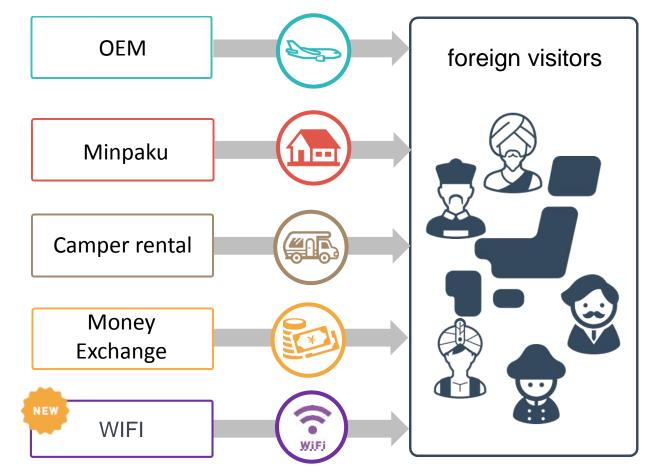
Destination Japan Inc. was made a subsidiary

~ Wi-Fi rental business for foreign visitors ~



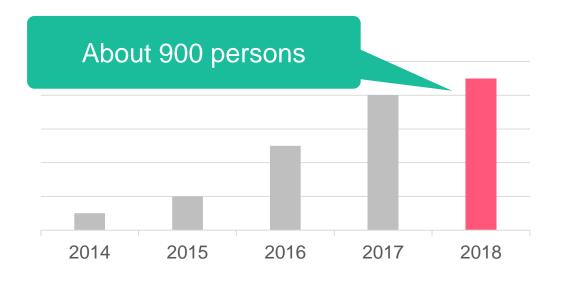
Outline of Destination Japan Inc.

One of the leading providers of the Wi-Fi rental service for foreign tourists to Japan, especially for Europeans and Americans. The company is among the pioneers that commenced the Wi-Fi rental service for foreign visitors to Japan in 2013. Its brand has been established with long-time trust and its good reputation has spread by word of mouth.





Steady progress, including the group companies



Number of engineers: about 900 persons



Stable growth due to the needs for engineers in the upstream process of "Evolable Asia Solutions," which continued from the previous fiscal year

New orders received: 9 companies







GA TECHNOLOGIES

and six other companies



Wagokoro Co., Ltd. the company in which Evolable Asia made an investment, was listed



The 1st listed company in the investment business

Wagokoro is a company that provides products and services filled with Japanese traditions, culture and arts, mainly targeting foreign visitors to Japan, under the management philosophy of "spreading Japanese culture to the world." Its main business is retail with physical stores that sell kanzashi, Japanese ornamental hairpins, and Japanese-style umbrellas, among other items. It also provides services for dressing up in the kimono, the Japanese traditional dress, and kimono rental by delivery.

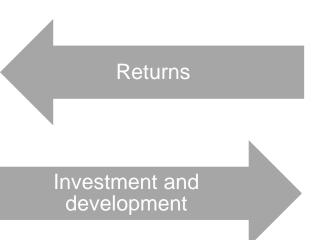
* Evolable Asia's first listed company in the investment business



Strengthening of investment development: 32 companies; total investment amount: 1.4 billion yen

* As of March 31, 2018









To become the second-ranked general OTA in the industry^(*1) with a handling volume of 140 billion yen in total

Aim for a handling volume of 200 billion yen

The largest OTA in domestic air tickets(*2)



Fiscal year ending September 30, 2018 Estimated handling volume: 70 billion



The largest OTA in overseas air tickets and foreign travel^(*2)



Fiscal year ending March 31, 2018
Handling volume: 70 billion



^{*1} According to a survey undertaken by the Company

^{*2} According to a survey undertaken by the Company; in the Japanese general OTA industry



- These materials contain forward-looking statements related to industry trends and the Company's business development based on the Company's current expectations, estimates, and forecasts.
- A variety of risks and uncertainties are inherent in the assertions made in these forward-looking statements. Known and unknown risks, uncertainties, and other factors may result in differences from the statements included in assertions related to forward-looking statements.
- The Company's actual future business and operating performance may differ from the forward-looking statements contained in these materials.
- The assertions related to forward-looking statements made in these materials are based on the best information currently available to the Company and will not update or revise any forward-looking statements to reflect future events or conditions.